Callaghan Country

Callaghan Country provides convenient access to a full range of experiences including classic, skate, and wilderness cross-country skiing, as well as forest and meadow snowshoeing, we specialize in providing charming base area and ski shop, located above Alexander Falls, are well equipped to provide all the necessities for your day excursion while our full-service Journeyman Lodge, located in the majestic sub-alpine, is a engaging team invites you to come and explore the vast wilderness trail network of the Upper Callaghan and Solitude Valleys.









Wilderness Skiing Advisory

Ski Callaghan includes vast expanses of hazardous backcountry terrain. If you leave the groomed cross country ski trails, you are entering a backcountry wilderness area which is uncontrolled, unmarked, not inspected, not patrolled and involves many risks, dangers and hazards including avalanche. Be prepared for any and all eventualities including: avalanche danger, terrain hazards, changes in weather and/or snow conditions, nightfall and the possibility of a medical emergency.

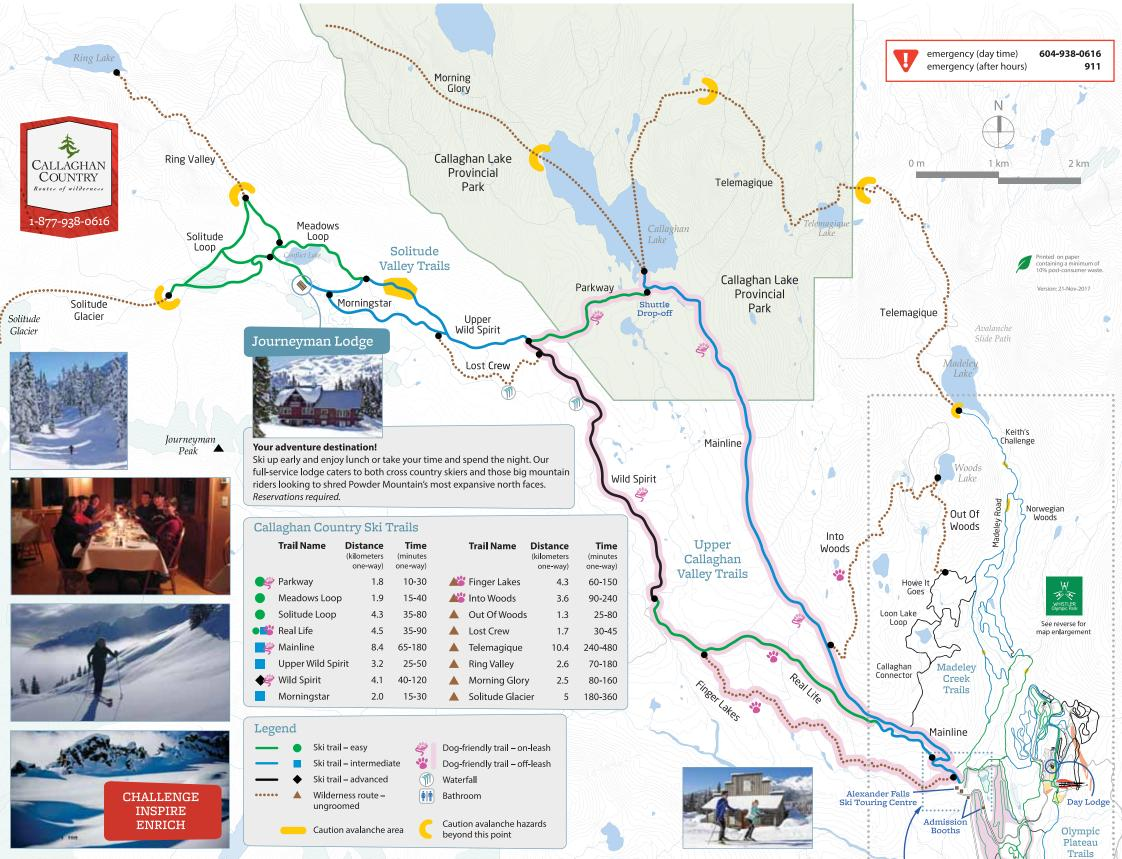
Ski Callaghan is extremely large and while ski patrol is an integral part of our service, visitors are advised that trails are not always travelled frequently To facilitate prompt emergency care in the event of a mishap, visitors are advised

to carry a fully charged cell phone and be aware that there may be areas of poor reception and/or transmission.

Never Ski Alone!

Ski Callaghan is not responsible for the safety of any persons using the backcountry wilderness areas. If you are planning to travel in the Backcountry, minimize your risk by:

- Ensuring you have the knowledge, navigational aids (map, compass), appropriate gear, knowledge, skills and training to complete the trip
- Leaving a trip plan with a reliable person regarding your proposed route and expected return time
- Carrying and knowing how to use an avalanche rescue beacon, a shovel, a probe or probe ski poles.
- Checking the weather and avalanche danger. Canadian Avalanche Centre. Phone: 1-800-667-1105 Bulletin: http://www.avalanche.ca/cac/bulletins/latest



Ski CALLAGHAN

SKI

TRAIL MAP

CALLAGHAN COUNTRY

vehicles must exit Ski Callaghan prior to 4:30 pm. After daytime sessions, all users and their



moɔ.yıtnuoɔnsdpsllso@snoitsvieser • lisme www.callaghancountry.com

119 emergency • day time 604-938-0616 / after hours 911 olione • 604-938-0616 / toll free • 1-877-938-0616

Contact Us



8:30 am to 4:30 pm • Weekends syebin3, syebseuT, syebnoM • mq 05:4 of me 00:9 Callaghan Country

> email • info@whistlerolympicpark.com web • www.whistlerolympicpark.com

119 emergency • day time 778-228-4586 / after hours info • 604-964-0060 / toll free • 1-877-764-2455

> 3 pm to 9 pm • Wednesday Evenings (mid-winter) 8:30 am to 4:30 pm • Weekends 9:00 am to 4:30 pm • Weekdays Whistler Olympic Park

Hours & Contact

Trail Ratings

All trails are classified according to their relative difficulty compared to each other within Ski Callaghan. While gradient and direction of travel are big factors, consideration to trail width and average snow conditions are taken into account. Skiers are reminded that this is mountainous terrain and was once an Olympic competition venue. Difficulty ratings may differ from other ski areas.

Double Green Circle - Easiest

Suitable for first-time skiers, young families and parents pulling pulks.

Green Circle - Easy

Expect gradual hills and long run outs. Basic climbing and descending skills required

Blue Square - Intermediate

Expect moderate grades with corners. Competent climbing, descending and cornering skills required.

Black Diamond - Advanced

Expect significant elevation changes and corners. Precise maneuvering on hills with tight and high speed cornering skills required. Physically demanding.

Brown Triangle - Wilderness / Backcountry Route Expect no grooming whatsoever, Wilderness ski touring skills including travel, navigational, terrain, weather and avalanche assessment knowledge required. No Ski Patrol. Persons are responsible for any cost of rescue service.

Alexander Falls Ski Touring Centre

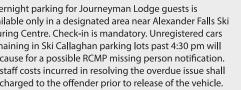
Start your day adventure from the first entrance to Ski Callaghan. Enjoy a quick coffee and baking at Jump Start Café and our cozy warming hut before jumping on the Callaghan Lake shuttle or starting your ski pilgrimage to Journeyman Lodge. Access Callaghan, our unique ski shop offers all manner of snow travel tools for either rent or purchase.

Check-in for snow shuttles, Journeyman Lodge, and our lunch in the alpine can all be made at Guest Services.

Overnight Parking

Overnight parking for Journeyman Lodge guests is available only in a designated area near Alexander Falls Ski Touring Centre. Check-in is mandatory. Unregistered cars remaining in Ski Callaghan parking lots past 4:30 pm will be cause for a possible RCMP missing person notification. All staff costs incurred in resolving the overdue issue shall be charged to the offender prior to release of the vehicle.

Real Wetland Finger akes Info Sig Ski Touring Admission Booths Alexander Falls For snowshoe trails see separate map Ð Backcountry ernight parkin



Persons not registered at Journeyman Lodge and planning on remaining in the backcountry past 4:30 pm are advised to park at the Alexander Falls Recreation site, south of the admission booths.











Whistler Olympic Park

spectacular landscape. Take a skate or classic ski lesson from our experienced

your own biathlon rifle!

outdoor bonfire or in the cozy, fully licensed Day Lodge and feel at home



Ski Callaghan Activities

Cross Country Skiing

Whether exploring for the first time or training for a race, Ski Callaghan offers all levels of ski trails for both skate and classic skiing.

Dog-friendly Trails

Ski Callaghan welcomes well behaved dogs with their owners, on the dedicated skiing, snowshoeing and walking dog trails. These trails are signified as either on-leash or off-leash and are highlighted in pink on the trail map. In addition, certain parking areas have been designated as on-leash areas. These designated areas are the only places within Ski Callaghan where dogs are permitted. For the safety and enjoyment of all, please adhere to the following rules:

Rules for Dogs and Their Owners

- 1. All dogs brought into Ski Callaghan require a season or day "Dog Pass" attached to their collar.
- 2. All dogs must be "on-leash" when in the dog-friendly parking areas. Please adhere to the signage
- 3. A maximum of two dogs is permitted per user while on the multi-use trails.
- 4. Dogs are required to be under the control of their owner at all times while in the Park
- 5. Owners are required to bag and remove all dog waste from the trails and parking lots.
- 6. All reports of aggressive or noisy dogs will be taken seriously and investigated. Any dog accused of biting another dog or Ski Callaghan user, or causing damage to property will have its access privileges immediately and permanently withdrawn.

Snowshoeing Trails

The map that you are currently reading is a ski trail map. Please see the separate snowshoe trail map available in the rental shop or at guest services for snowshoe trails and descriptions.

For snowshoe trails see separate map

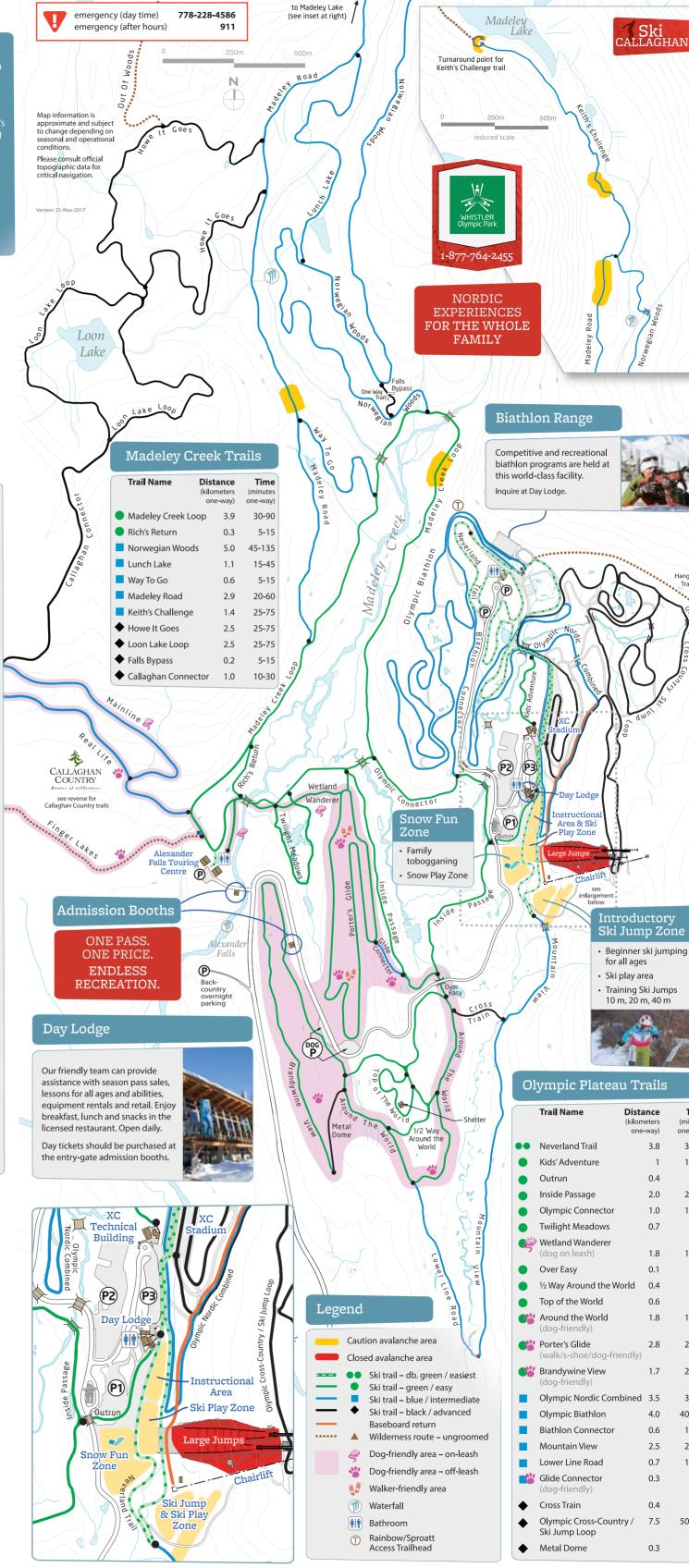
Ski Callaghan has over 35 km of snowshoe trails weaving through the landscape. There are some unique risks associated with this activity. These include running water, streams under the snow, tree wells, cliffs and avalanches. To minimize risks and maximize enjoyment, please stay on the designated snowshoe trails and obey all warning signs.

🖏 🔊 Walking Trails

Walking with or without a dog is permitted on the Porter's Glide Trail. Please stay to the side of the trail and off the prepared ski tracks.

Tobogganing / Ski Play Areas

Enjoy the thrill of tobogganing and ski play in the designated areas within the Park. All children must be supervised by an adult when using



Hanging Lak

Trailhead

Time

(minute

one-way)

30-90

15**-**45

5-15

20-60

10-30

5-15

15-45

5-15

5-15

5-15

15-45

25-75

20-60

30-90

40-120

10-30

20-60

15-45

5-15

5-15

5-15

50-150

1

either of these areas. For your safety and the safety of all guests, ensure to follow the rules posted at the Toboggan hills and Ski Play Areas. Free toboggans and helmets are also available at the Whistler Olympic Park rental shop.

See you on the trails!

Cross Country Responsibility Code

The points listed in the Cross Country Responsibility Code are the "rules of the road" when you are visiting Ski Callaghan. The primary safety consideration and obligation under the Cross Country Responsibility Code is to ski in a controlled and responsible manner. Failure to follow the Cross Country Responsibility Code may result in withdrawal of access privileges. Ski Callaghan also recommends that you never ski alone.

There are elements of risk that common sense and personal awareness can help reduce. Regardless of how you decide to use the trails, always show courtesy to others

Please adhere to the code listed below and share with others the responsibility for a safe outdoor experience.

- 1 Always check posted trail conditions.
- 2 Ski in the direction indicated and obey all posted signs and warnings. Keep off closed trails
- 3 Always ski to the right when meeting on-coming skiers and when skiing on double track
- 4 Yield the track to faster skiers and skiers calling 'track'.
- 5 Ski in control. On two-way trails, descending skiers have the right-of-way.
- Do not stop where you obstruct a trail or are not visible to others. Move 6 off the track quickly if you fall or during rest stops.
- 7 Do not litter. Take out what you pack in. Respect all property.
- 8 Report all incidents.

Be safety conscious. It is your responsibility.

