

## <u>19472 3HT TSUL SI SAA3Y 0</u>

and icons that have made this place what it is today. hope you'll join us at whistlerblackcomb.com/50 as we honour the legends milestones. Whistler Blackcomb has a lot to celebrate this year and we feats with the PEAK 2 PEAK Gondola, we've amassed 50 years of snow sport Olympic & Paralympic Winter Games and setting the bar for engineering embracing freestyle's early heydays to realizing our dreams with the 2010 has evolved into one of the most iconic ski resorts in North America. From Whistler Blackcomb. What started in the early 1960s as an Olympic dream Progression and innovation have long been the driving forces behind



Dave Brownlie, President & CEO



PEAK 2 PEAK

General Information & Reservations

# 53

Whistler Blackcomb – the Official Alpine Skiing Venue for the 2010 Olympic and Paralympic Winter Games



# o whistlerblackcomb.com for updated hours of operations. s and times subject to change. **CONTACT INFORMATION** 604.935.5555 Mountain Emergency

Snow Report powered by TELUS Whistler 604.932.4211

WINTER HOURS OF OPERATION			
November 26 - January 29	8:30am - 3:00pm		
January 30 - February 26	8:30am - 3:30pm		
T 1 07 4 1147	0.00 1.00		

WINTER HOURS OF OPERATION			
November 26 - January 29	8:30am - 3:00pm		
January 20 - February 26	8:302m - 3:302m		

Fire Emergency

ΝΙΑΤΝΠΟΜ 9	19102		
WINTER HOURS OF OPERATION			
November 26 - January 29	8:30am - 3:00pm		
January 30 - February 26	8:30am - 3:30pm		

	1 3005		
WINTER HOURS OF OPERATION			
November 26 - January 29	8:30am - 3:00pm		
January 30 - February 26	8:30am - 3:30nm		

WINTER HOURS OF OPER	RATION
November 26 - January 29	8:30am - 3:00pm
January 30 - February 26	8:30am - 3:30pm

WINTER HOURS OF OPERATION			
November 26 - January 29	8:30am - 3:00pm		
January 30 - February 26	8:30am - 3:30pm		
February 27 - April 17	8:30am - 4:00pm		

WINTER HOURS OF OPERATION			
November 26 - January 29	8:30am - 3:00pm		
January 30 - February 26	8:30am - 3:30pm		
February 27 - April 17	8:30am - 4:00pm		
April 19 Morr 22 (Blackson h Morrison and	To be approximed*		

WINTER HOURS OF OPERATION		
November 26 - January 29	8:30am - 3:00pm	
January 30 - February 26	8:30am - 3:30pm	
February 27 - April 17	8:30am - 4:00pm	
April 18 - May 23 (Blackcomb Mountain only)	To be announced*	

November 20 - January 25	0.50am - 5.00pm
January 30 - February 26	8:30am - 3:30pr
February 27 - April 17	8:30am - 4:00pr
April 18 - May 23 (Blackcomb Mountain only)	To be announced

OURS OF OPERATION		
January 29	8:30am - 3:00pm	S/ Kr

604.938.FIRE

1.800.766.0449

Vancouver 604.687.7507

## SAFETY now It, Respect It, Ride It.

could be charged for rescue costs.

WHISTLER HELI-SKIING

A Classic Canadian Heli-Ski Experience

Carleton Lodge in Whistler Village or call us.

1.888.HELISKI I whistlerheliskiing.com

- → If you see an accident on the hill that requires first aid, cross skis or lay board above the site and report the location and type of injury to the nearest staff member.
- → Whistler Blackcomb recommends **helmet usage** for skiing
- or riding.
- → Watch for changing conditions natural or man-made.
- → Vehicles may be encountered on Whistler Blackcomb
- Mountains. Please slow down and give them a wide berth.
- → Irresponsible, reckless, or discourteous skiing and riding on any part of the mountain may result in loss of lift access privileges.
- → Caution Snow immersion suffocation from deep snow or tree wells can be fatal. Always ride with a partner.

# Visit deepsnowsafety.org

- → Difficulty ratings are relative to each ski area. Skiers and riders should work their way up starting with the easiest run, regardless of their ability level.
- → Signage and fencing are used to inform you of the presence of a potential obstacle or hazard. Be aware that some hazards are not marked, use caution at all times.

# Every Step Counts



Whistler Blackcomb is striving for a zero operating footprint. For information on how we're working to protect our environment and how you can play a part, visit whistlerblackcomb.com/about-us/environment.



If you have any questions or concerns regarding closures, safety or terrain, please contact the Ski Patrol.

patagonia SHOWCASE QUIKSILVER provisioner

→ Mountain Emergency 604.935.5555

# Respect the Mountains

Skiing and riding beyond the area boundary may result in a lengthy hike, an overnight in the wilderness, and/or a potentially costly rescue. If you go, be prepared. Closed means closed. Violators will lose lift privileges.

## Respect Others

Respect Slow Zones. These are areas where children and beginners are most likely to be. There are no hits or jumps in this area.

### Respect Yourself

Know your limits. There is no disgrace in declining a descent you are not comfortable with.

# **RECCO**<sup>®</sup>

Whistler and Blackcomb Mountains are equipped with RECCO® rescue technology

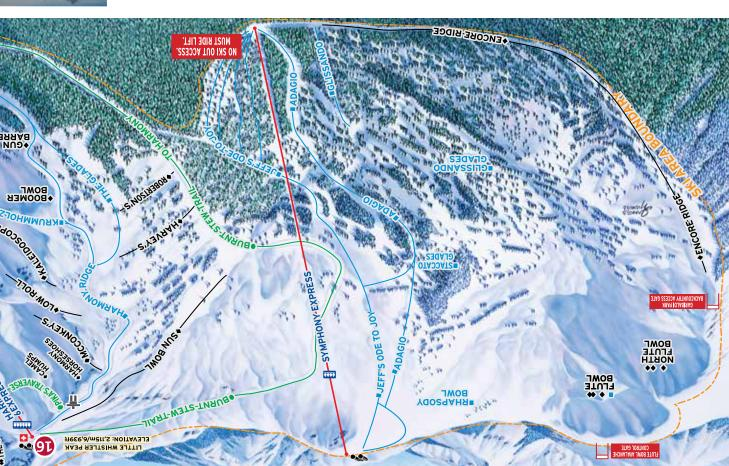


**IMPORTANT** Smoking of any kind is not permitted on all Whistler Blackcomb property. For more information visit:

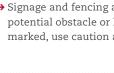
whistlerblackcomb.com/about-us/smoke-free.



Bowl can change rapidly. When in doubt, follow piste trail markers. Please follow all posted signs for boundary notification. Access to Flute Bowl from the Symphony Express, Harmony 6 Express or Peak Express chairs. Visibility and conditions in Flute Symphony Amphitheatre – Whistler Mountain









or avalanche controlled. Steep slopes and chutes are prone to

For guests looking to explore the backcountry accessible from

boost your safety knowledge and awareness. Find out more at

whistlerblackcomb.com/mountain-info/backcountry.

Whistler Blackcomb there are a number of resources available to

avalanche hazards. Persons outside the Whistler Blackcomb ski area

boundary who are not prepared for backcountry travel and self rescue





whistlerblackcomb.com 1.800.766.0449



#### SHOWCASE AND CAN-SKI **TEST CENTRES** Try on the Mountain, Buy in the Village.

Located outside the Roundhouse Lodge on Whistler Mountain and the Rendezvous Lodge on Blackcomb Mountain.

Valid identification and credit card required.

#### CAN•SKI SHOWCASE

### SNOW SCHOOL Here to Help

- This is your backstage pass to the mountains and village.
- → Improve your skills and build your confidence
- → Discover hidden runs, powder stashes and the mountains' best kept secrets
- → Get lift line priority on every lift all day long
- → Choose from private or group packages for all ages and abilities.

## Childcare

→ Licensed childcare at various locations for your convenience ➔ Ages: 18 months up to 5 years\*

#### Visit a Snow School Sales desk located at every base and at the top of both mountains, or call 1.800.766.0449.

\*Age ranges vary by location, restrictions apply

#### Whistler Adaptive Ski and Snowboard Program

Our trained and certified instructors and assistants help those with both physical and cognitive disabilities access and enjoy the slopes of Whistler Blackcomb.

whistleradaptive.com

#### DISCOVER WHISTLER DAYS

#### 25% OFF SNOW SCHOOL SELECT

GROUP LESSONS

→ Valid from Opening Day to Dec 18, Jan 18 to Feb 5, Feb 20 to Mar 11, Apr 9 to Apr 17, 2016.





#### Nintendo TERRAIN PARKS Pre-ride, Re-ride, Freeride.

Prior to using Freestyle Terrain, you are responsible for familiarizing yourself with park features and etiquette. Obey all instructions, warnings and signs. Freestyle skills require maintaining control on the ground and in the air. Use of Freestyle Terrain exposes you to the risk of serious injury or death. Inverted aerials are not recommended. You assume the risk.





QUIKSILVER

S Big Easy Terrain Garden (Blackcomb) Habitat Terrain Park (Whistler) Nintendo Terrain Park (Blackcomb) Snow Cross (Blackcomb) Nintendo Super Pipe (Blackcomb) Nintendo Highest Level Terrain Park\* (Blackcomb)

Helmets are mandatory in the Highest Level Terrain Park and recommended in all other parks and pipes.



### WHISTLER ABORIGINAL MUSEUM

Visit the Squamish Lil'wat Cultural Centre and explore the history, culture and art of the Squamish Lil'wat First Nations People. Live drumming, guided tours and craft workshops paired with interactive gallery exhibits are the perfect afternoon activity for everyone. Located on Lorimer Road and Blackcomb Way in the Upper Village.

amazing across-the-valley views of Whistler Mountain. To return to the Rendezvous, stay to skiers' right on Green Line.

When the sun is shining, slap on the sunscreen and head for Heaven. Take skiers' left for panoramic cruising and



1.866.441.SLCC (7522)

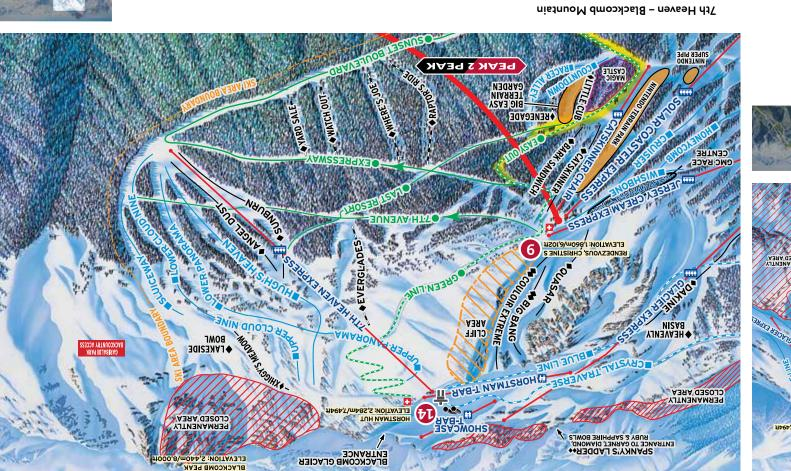
where rivers, mountains and people meet

slcc.ca





## POLD INSET MAPS OVER TO VIEW WITH MAIN MAIN OLO







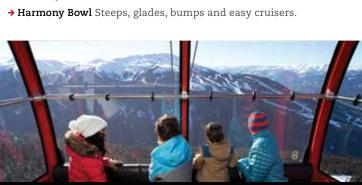
Coca-Cola® Tube Park Open every afternoon until 8pm, it's a great alternative for snow sliding fun. Located at Base II on Blackcomb Mountain.

Tickets available at the Coca-Cola® Tube Park or at any ticket window. Conditions permitting.

**Tree Fort** Access from Bear Cub trail, near the Big Red Express.

# Family Zone Underneath Emerald Express with something

for everyone. → Harmony Bowl Steeps, glades, bumps and easy cruisers.



**BEGINNER ZONES** Whistler Blackcomb has ideal learning terrain. No matter what lift you take up, there's an easy route down. Olympic "Mid" Station (Whistler Mountain) Midway up the

Whistler Village Gondola. Slow-skiing Beginners' Zone, Children's Learning Centre, easy-loading Olympic Chair and Magic Carpets.

WHERE TO START SEE MAP FOR REFERENCE

Magic Chair Area (Blackcomb Mountain) Easy-loading triple chair, Magic Carpets, Whistler Kids location; all next to the handy Rentals and Daylodge Services at the base of Blackcomb Mountain.

#### What's Next?

Once you've got your legs under you, here are just a few ways to explore a bit more of our two mountains.

Slow Zones See yellow highlighted areas on map where the areas are monitored for your safety.

Blackcomb Mountain Expressway to Easy Out accessed from the Solar Coaster Express is perfect for both skiers and snowboarders. Green Line from the top of 7th Heaven is an easy traverse for skiers.

Whistler Mountain Use Whiskey Jack or Ego Bowl in the Family Zone accessible from Emerald Express and the top of the Whistler Village Gondola.

# **FREE MOUNTAIN TOURS**

Offered daily for intermediate and advanced skiers and snowboarders at 11:15am from December 12, 2015 - April 17, 2016 — conditions permitting.

- → Whistler Mountain From the Guest Satisfaction Centre, under the light board near the top of the Whistler Village Gondola.
- → Blackcomb Mountain From the Guest Satisfaction Centre at the
- top of Solar Coaster Express. → Blackcomb Glacier Tour For advanced skiers and riders only.
- From the Guest Satisfaction Centre, top of Solar Coaster Express.

FAMILIES With designated family ski areas and a host of other activities for all ages, any time is family time at Whistler Blackcomb.

# **Blackcomb Mountain**



colourful characters and even a Magic Castle. Big Easy Terrain Garden

# Simple berms, rails, tabletops and more















<ul> <li>Fundamental environmental envir</li></ul>	ADD ADD ADD ADD ADD ADD ADD ADD ADD ADD	HINN CULEVATION: 1,4497	HISTLER ADART
	SQUAMISH LIL WAT	4	HOME
ALPINE RESPONSIBILITY CODE	WHERE TO EAT AN BASE RESTAURAN' BAR & GRILLS	ID DRINK miss the crowds <b>TS</b> QUICK OPTIONS	S AND SI
e are elements of risk that common sense and personal awareness can help reduce. Irdless of how you decide to use the slopes, always show courtesy to others. See adhere to the code listed below and share with others the responsibility for e outdoor experience. Always stay in control. You must be able to stop, or avoid 6 Always use proper devices to help prevent runaway			
other people or objects.equipment.People ahead of you have the right-of-way. It is your responsibility to avoid them.7Observe and obey all posted signs and warnings.Do not stop where you obstruct a trail or are not8Keep off closed trails and closed areas.	<ul> <li>Garibaldi Lift Company (GLC)</li> <li>Merlin's Bar &amp; Grill</li> </ul>	Garbo's Grill & Espresso Bar	
obstruct a trail or are not visible from above.       You must not use lifts or terrain if your ability is impaired through use of alcohol or drugs.         uphill and yield to others.       You must have sufficient	2 ∰  & 중 ∰ 3 Dusty's Bar & BBQ ∰  & 중 ∰	<ul> <li>III </li> <li>III </li> <li>Dusty's Backside</li> <li>III </li> </ul>	1

Know the code – Be safety conscious. It is your responsibility.

Services or any ticket window. December 18, 2015 - March 30, 2016. lickets are open-dated for the season and breakfast is limited to the first 650 people daily.